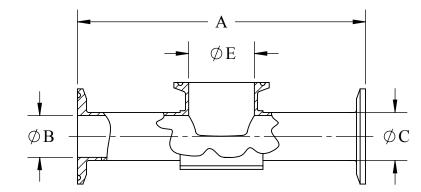
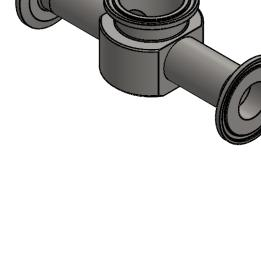
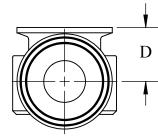
SIZE	Α	В	С	D	E
.5" x 1.5" - IN	6.00	0.37	0.50	0.88	1.50
.5" x 1.5" - MM	152.4	9.4	12.7	22.2	38.1
.75" x 1.5" - IN	6.00	0.62	0.75	1.00	1.50
.75" x 1.5" - MM	152.4	15.7	19.1	25.4	38.1
1" x 1.5" - IN	6.00	0.87	1.00	1.13	1.50
1" x 1.5" - MM	152.4	22.1	25.4	28.6	38.1
.5" x 2" - IN	6.50	0.37	0.50	1.00	2.00
.5" x 2" - MM	165.1	9.4	12.7	25.4	50.8
.75" x 2" - IN	6.50	0.62	0.75	1.13	2.00
.75" x 2" - MM	165.1	15.7	19.1	28.6	50.8
1" x 2" - IN	6.50	0.87	1.00	1.25	2.00
1" x 2" - MM	165.1	22.1	25.4	31.8	50.8
1.5" x 2" - IN	6.50	1.37	1.50	1.50	2.00
1.5" x 2" - MM	165.1	34.8	38.1	38.1	50.8





PROPRIETARY AND CONFIDENTIAL This drawing is owned by Dixon Valve & Coupling Co. and shall be returned upon demand. It is loaned on condition that it shall not be copied or reproduced or submitted to others without the owners consent. In accepting	DIXON CONNECTION [™]		
it subject to this condition the recipient further agrees that this drawing or any design detail or concept disclosed herein shall not be used in any way detrimental to or in competition with the owner. If the recipient does not agree	DESCRIPTION: BPE CLAMP X CLAMP X CLAMP INSTRUMENT TEE		
to the terms of this agreement they shall return this drawing immediately. The information contained in this drawing is subject to change without notice.	MATERIAL(S): ASTM A270		
DO NOT SCALE THIS DRAWING	PART NUMBER: T7IMPS		





M
] -